

Innovative surgical
products designed to
meet the demanding
diagnostic and therapeutic
requirements of today's
obstetrics, gynecology and
infertility practice.







ISO 13485 CERTIFIED WWW.wallachsurgical.com

# WALACH

### Your source for women's healthcare

#### Dear Valued Customer:

Wallach Surgical Devices is leading the way in introducing new technology for the OB/GYN and strengthening its commitment to providing safe, economical medical devices of the highest quality. Our business was built on the principles of Quality, Dependability, Innovation, Affordability and Customer Service. We are excited to be expanding our line of quality products.

Our state-of-the-art Trulight™ LED lighting system is now being added to our colposcopes. All Trulight colposcopes come with a seven warranty, the first of its kind in the industry. Trulight offers a brighter, whiter, cooler light.....never change a light bulb again during a procedure!

Total Recall Digital Imaging Software now incorporates new digital technology capability. Our new USB digital camera can be easily integrated into your PC or laptop. The high quality images you need can now be integrated into EMR systems.

New Obstetric Archiving software is ideal for use in your busy obstetrics practice. Data received from fetal monitors can be viewed, documented and archived in an easy to use, paperless user interface with the Sonicaid Team™ Fetal Monitor:

If you haven't already done so, try Wallach's established disposable brands like Papette® Cervical Cell Collector, the first choice for conventional and fluid based pap smear technology. Endocell™ Endometrial Cell

Samplers offer simple, non -traumatic testing for endometrial screening extracting a histological sample from the uterine mucosal lining in seconds. Our popular plastic, malleable Flexisound™ Intrauterine

Sounds are marked in centimeters and so gentle, we're sure you will agree that nothing compares.

Remember, in the women's healthcare field, the Wallach name is the one physicians trust. Satisfied customers are our most valuable asset. Please call our customer

service department to learn more about the Wallach family of products and how we can be of service

Sincerely, The Wallach Team



I-800-243-2463 www.wallachsurgical.com

Colposcopes
Cryosurgery 8 - 9
Electrosurgery
Coated Instruments   Specula
Specula
Biopsy Instruments
Uncoated Instruments
Office Instruments
Single Use Products
Bone Densitometry
Fetal Monitors
Fetal Doppler
Dermatologic Cryosurgery
Warranty Information
Return Goods Policy
Repair Policy
Index

### Nothing works like a Wallach





















REF 906043-SP-3	ZoomScope Trulight Quantum Series (also available with 4 or 5 leg base)
906043-40TU-5	ZoomScope Trulight with Video (USB)
906043-70TU-5	ZoomScope Trulight with Video, Power Zoom and Focus (USB)
906043-3	ZoomScope traditional halogen light* (also available with 4 or 5 leg base)

\*3 year warranty

(for other colposcope configurations, please call customer service)



Wallach's revolutionary new Trulight lighting system incorporates five high intensity, long life light emitting diodes (LEDs) designed around the objective lens. The white solid state LEDs provide light at 5000-6000K (brighter white). Precisely angled, the lights converge to the target offering a brighter, white light for true tissue color. The center light is green and can be turned on at the touch of a switch for delineation of vascular patterns. The LEDs eliminate the need to change light bulbs!

- 5 solid state LEDs
  - Lights converge on target
  - Brighter, white light
  - No need to change a light bulb
  - 7 Year Warranty

All Trulight Colposcopes come with a 7 Year Warranty

"I love the new
ZoomScope™ with
Trulight which has a
superior, brighter cool
LED light source, a great
advantage when
performing colposcopy.

There is never a bulb to change during a procedure. Together with superior optics and ease of focusing, Trulight offers a winning combination. There is no other colposcope that even comes close!"

Ruth Steinberg, M.D. New York City ZoomStar™ offers the same quality optics and features as ZoomScope™ on a compact center stand, where space and/or budget is a concern. Also available with USB camera video option.

REF 906057T ZoomStar with Trulight
906057-40TU ZoomStarTrulight with Video (USB)





<u>OLPOSCOPES</u>

### Multi-Step Magnification Colposcopes



TriScope<sup>™</sup>/PentaScope<sup>™</sup> 3 and 5 step magnification colposcopes with overhead suspension arm

- Magnification of 4x, 6x, 10x, 16x and 25x for 5-step PentaScope
- Magnification of 8x, 13x and 21x for 3-step TriScope
- Trulight for brighter, whiter light

Wallach's highly versatile Tri/Penta series of colposcopes offer an optical pathway for a direct view. This family of multi-step magnification colposcopes features a built-in dual optical beamsplitter which permits attachment of digital photographic accessories, video and co-observation teaching tube. The colposcopes deliver the 3D image needed to detect subtle tissue abnormalities and to perform colposcopically directed biopsies and surgery with optimum hand/eye coordination. Wallach's unique overhead suspension arm is included for solid, yet easily adjustable operation. The result is total stability through the full range of motion. Also, available with traditional halogen lighting.

REF	906150T-4	TriScope Trulight colposcope with
		4 leg base
REF	906150T-5	TriScope Trulight colposcope with
		5 leg base
REF	906152T-4	PentaScope Trulight colposcope
		with 4 leg base
REF	906152T-5	PentaScope Trulight colposcope wit 5 leg base
REF	906150-4	TriScope traditional halogen light colposcope with 4 leg base
REF	906150-5	TriScope traditional halogen light colposcope with 5 leg base
REF	906152-4	PentaScope tradition halogen light colposcope with 4 leg base
REF	906152-5	PentaScope tradition halogen light colposcope with 5 leg base



Tri/Penta Star with digital USB video camera.



Tri/Penta Star with digital camera.



REF 906140T	TriStar Trulight colposcope
REF 906151T	PentaStar Trulight colposcope
REF 906140	TriStar traditional halogen
REF 906151	PentaStar traditional halogen
	ACCESSORIES
REF 900832	Tri/Penta colposcope Digital Package — high resolution digital camera (SLR), adaptor lens, printer.
REF 900811U	Digital USB based video camera for Tri/Penta colposcopes
REF 900813	Teaching Tube for Tri/Penta colposcopes



Unique to single magnification colposcopes is ColpoStar's fiber optic halogen lighting system which yields white, clear, cool, natural tone tissue illumination for accurate colposcopic examination. ColpoStar 1H offers precision, distortion-free stereo optics, optimum single magnification, wide field of view and great depth-of-field. This colposcope features a compact center post with fine and coarse height adjustment, and a five-point base for stability and maneuverability between examination areas.

- Magnification: 12x
- Working distance: 300mm
- Precision, distortion-free optics

REF 906135 ColpoStar IH





TriStar<sup>™</sup>/PentaStar<sup>™</sup> 3 and 5 steb magnification colposcopes on a center post stand

 $\epsilon$ 

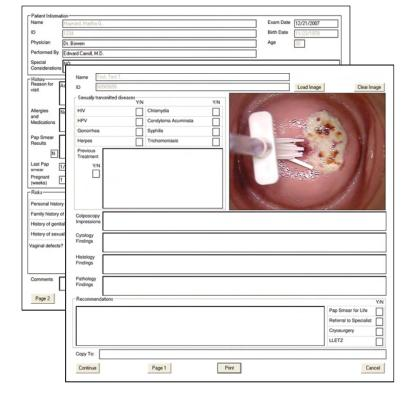
### Total Recall<sup>™</sup> Digital Colposcopic System

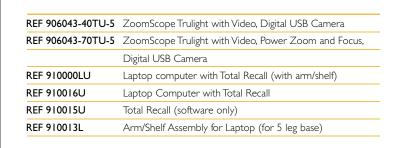
View, document and manage colposcopic examinations

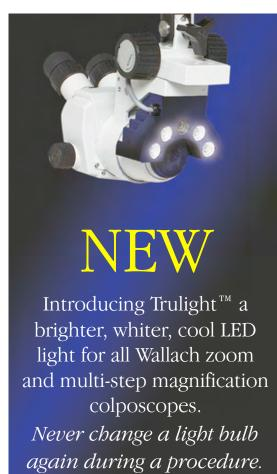


Total Recall is available on all Wallach zoom and multi-step magnification colposcopes.



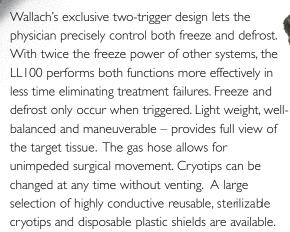






### LL100™ Cryosurgical System

Gives physicians the fastest freeze and defrost



REF900001A-N2O LL 100 Cryosurgical Freezer N2O plus three tips (T-1905, T-2514, T-0500)

**REF 900002A-CO2** LL 100 Cryosurgical Freezer CO2 plus three tips (T-1905, T-2514, T-0500)

REF900001F-N2O LL100 Cryosurgical Freezer N2O plus three tips (T-0524, T-0219, T-1900)

REF900002F-CO2 LL 100 Cryosurgical Freezer CO2 plus three tips (T-0524, T-0219, T-1900)

REF900001 LL100 Cryosurgical Freezer N2O





## WA I 000B™ Cryosurgical Console System

High performance features and professional appearance make the WAI000B your best choice

The WAI 000B console offers the ideal combination of easy-to-use controls and built-in safety features. It uses the powerful LL100 two-trigger freezer. The Temperature Indicator with integrated timer gives physicians precise documentation during cryosurgery. The cart can carry a single 20 lb. cylinder.

REF900506-1-N2O	WA1000B Cryosurgical System, Blank Console, Base and LL100 Freezer (N2O)
REF900506-1-CO2	WA1000B Cryosurgical System, Blank Console, Base and LL100 Freezer (CO2)
REF900506-2-N2O	WA I 000B Cryosurgical System with Digital Temp. Indicator, Timer, Base
	and LL100 (N2O)
REF900506-2-CO2	WA I 000B Cryosurgical System with Digital Temp. Indicator, Timer, Base
	and LL100 (CO2)

### Cryosurgical Tips

Highly conductive, thermal, reusable, sterilizable cryotips with disposable plastic shields

- Utilized by LL100 and WA1000B Cryosurgical Systems
- Ultimate in safety and convenience
- Each tip is supplied with 5 single-use, disposable plastic shields
- Remove disposable shield from cryotip and discard after each use (shields insulate the tip and assure proper attachment)
- Cryotip is fully sterilizable to prevent cross-contamination





7.0mm HPV Tip (T-0700) REF 900302AA



9.0mm HPV Tip (T-0900) REF 900303AA



11.7mm HPV Tip (T-1200) REF 900304AA



13.5mm HPV Tip (T-1300) REF 900305AA



15.0mm HPV Tip (T-1500) REF 900306AA



REF 900208AA



REF 900213AA



Exocervical (T-1905) REF 900209AA



Exo-Endocervical (T-1910) REF 900211AA



Long Exo-Endocervical (T-1920) REF 900212AA



Exo-Endocervical (T-1920) REF 900210AA



Exocervical (T-2507) REF 900214AA



Exo-Endocervical (T-2514) REF 900215AA



REF 900203ÀA



General Purpose (T-0819) REF 900205AA



Procto (T-0832) REF 900204AA



Procto Curved (T-0832) REF 900217AA



Bevel (T-0524) REF 900202AA



Bevel (T-0823) REF 900207AA



Cone (T-0219) REF 900201AA



Microderm (T0219) REF 900200AA



REF 900206AA

REF 900221AA (Bag of 100) **Disposable Plastic Shields** 



10

### Quantum 2000<sup>™</sup> Electrosurgical System

Including Biovac Smoke Evacuator and Integration Unit



### Loop electrosurgery has never been more convenient, safe, dependable and affordable.

Wallach's exclusive, state-of-the-art microprocessor offers the latest in technology. The system constantly and accurately monitors power levels for smoother, drag free cuts. High impedance tissue can be excised without bending the electrode. There's minimal thermal damage; therefore, a superior histological specimen for pathology can be obtained. Post excision, the coagulation mode supplies powerful spray fulguration that can seal bleeders without tissue contact.

- Solid state, isolated circuitry generator
- Footswitch or handswitch operated
- Audible alarm for safety
- Return electrode monitoring type system uses split grounding pad for extra safety
- Automatically and instantly activates the Biovac

### Biovac™ Smoke Evacuator

designed to complement the Quantum 2000 Electrosurgical Generator

- Efficiently removes airborne vapor containing potentially harmful microbes and viruses
- Features a quiet, high-powered motor and a disposable, one-piece filter that stops particles down to 0.02 microns
- Adjustable handle
- · Compatible with any other electrosurgical, laser or electrocautery unit

REF 909075	Quantum 2000 Electrosurgical Generator
REF 909077A	Quantum 2000 Electrosurgical Generator with Biovac Smoke Evacuator and Integration Unit plus Starter Kit
REF 909070	Biovac Smoke Evacuator
REF 909080	Integration Unit




### Disposable Loop Electrodes (ER series)

Wallach offers a wide variety of disposable, extra rigid loop and ball electrodes to meet any need

Wallach's disposable, extra rigid loop and ball electrodes come in a single, sterle package with five packages to a box. The extra rigid series is designed to prevent undesirable bending while cutting. A variety of loops, squares and balls are available in high quality tungsten wire. Unless otherwise specified, all shaft lengths are 13 cm.



















10mm × 7mm loop  $(1.0 \text{cm} \times 0.7 \text{cm})$ REF 909133



CE

10mm x 10mm loop  $(1.0cm \times 1.0cm)$ REF 909007



15mm x 5mm loop  $(1.5 \text{cm} \times 0.5 \text{cm})$ REF 909134



15mm x 8mm loop  $(1.5 \text{cm} \times 0.8 \text{cm})$ REF 909011



20mm x 8mm loop  $(2.0 cm \times 0.8 cm)$ REF 909013



20mm x 10mm loop  $(2.0 \text{cm} \times 1.0 \text{cm})$ REF 909132



20mm x 15mm loop  $(2.0 \text{cm} \times 1.5 \text{cm})$ REF 909009



0.8mm Dia. X 25.4mm Large Needle (12.7cm shaft) REF 909005



0.8mm Dia. X 16mm Needle (5.5cm shaft) REF 909 I 35

### Electrosurgical Accessories

#### **Footpedal-operated Pencils**


For use with Quantum 2000 and other compatible electrosurgical generators. Sterile and single-use only. Reusable adaptor required. Can be used with any



Footpedal-Operated Pencils, Sterile (25 pack) REF 909032 Adaptor for Footpedal-Operated Pencil

### **Disposable Patient Split Grounding Pads** (with connect)

For use with Quantum 2000, these pads offer extra patient safety by signaling the system to shut down if the patient is not in complete contact with the pad.



RFF 909078 **Disposable Patient Split Grounding Pads** with connect (10 pack)

### Endocervical Block Kit (for intra cervical block)

This kit is sterile, single-use only. It includes the reinforced, long EndoBlock needle, 18 gauge needle for drawing anesthetic and disposable syringe with finger grip. Buy EndoBlock needles separately in a 6 pack box with either luer lock or threaded hub.



#### **Handswitch-operated Pencils**

For use with Quantum 2000 and other compatible electrosurgical generators. Sterile and single-use only. Convenient cut and coag push buttons.



REF 909089

Handswitch-Operated Pencils, Sterile (25 pack)

#### **Electrosurgical Disposable Grounding Pads** (for use with reusable cable)

Universal electrosurgical split grounding pad for use with Quantum 2000 and other competitors' units. Must be used with durable, reusable 9 ft. 4 in. cable that can be disinfected after each use. This method is cost-effective.



REF 909 I 52 **Electrosurgical Disposable Grounding Pads** REF 909153 Reusable Cable

#### EndoBlock™ Needle (for intra cervical block)

- Sterile, single-use only
- Reinforced and extended shaft for distance and tough cervical tissue
- Threaded hub needle for dental style cartridge syringe
- · Luer Lock for use with your medical syringe

REF 920017	EndoBlock Needle Luer Lock (6 per box; sterile)
REF 920017-1	EndoBlock Needle Luer Lock (60 pieces; sterile)
REF 920021	EndoBlock Needle Threaded Hub (6 per box; sterile)

#### **Ferric Subulfate Aqueous Solution**

Make post-operative bleeding easier to control. Twelve single-dose bottles come in a convenient box.

REF 909084	Ferric Subsulfate Aqueous Solution (12 pack)	
REF 909086	Ferric Subsulfate Aqueous Solution (60 bottles)	



# **QKIT Procedure Tray for Loop Electrosurgical**

### **Excision Procedure**

Disposable procedure trays for LEEP procedure. Each kit contains everything needed to perform the LEEP procedure in one convenient location: Two cartridges lidocaine with and two without epinephrine; one Ferric Subsulfate Aqueous Solution 8 gm bottle; one reinforced 27 gauge, 3 1/2" long needle with threaded hub; one alcohol wipe; six jumbo cotton swabs; one underpad; one pantyliner.

REF 909072	<b>QKIT Procedure Tray</b> (5 kits)
REF 909073	QKIT Procedure Tray (20 kits)

### **Dental Style Cartridge Syringe**

Reusable syringe accepts

lidocaine cartridges for quick and easy anesthetic



**Dental Style Cartridge Syringe** 

#### **Disposable Smoke Evacuation Speculum Tubing (Non-Sterile)**

Slides through slot of compatible speculums and attaches to flexible smoke evacuation tubing.

REF 920001 Disposable Speculum Tubing



### **Smoke Evacuator Filter Assembly**

Filter and evacuation tubing efficiently removes airborne vapor containing potentially harmful microbes. Maximum operating time 30 minutes.

REF 909094

Smoke Evacuator Filter Assembly (5 pack)

### Disposable Smoke Evacuation Tubing with Attached Speculum Tubing

Six-foot-long sterile, single-use only smoke evacuation tubing with attached speculum tubing connects to the smoke evacuator filter assembly.

**Disposable Smoke Evacuation Tubing with Speculum Tubing (10 per box)** 



### Electrosurgical Instruments

#### **Coated Gyn Hook**

Most popular hook. Sharp and strong for maximum grip. Coated Gyn Hook

### **LEEP Hook Straight**

Small hook designed for stabilization of tissue during excision.

REF 909160	LEEP Hook Straight
REF 909170	LEEP Hook Angled 9.5" Left
REF 909172	LEEP Hook Angled 9.5" Right

#### **LEEP Two Prong Hook (Length: 26cm)**

Designed with twin prongs to allow enhanced grasping and manipulation ability of the cervix while spacing ensures unrestricted electrode access to the operative

REF 909162 **LEEP Two Prong Hook** 

### **LEEP Three Prong Hook (Length: 26cm)**

Designed for optimal manipulation and stabilization of the cervix while allowing maximum electrode access. **LEEP Three Prong Hook** 



#### LEEP Iris Hook (Length: 25cm)

Small hook designed to stabilize tissue during excision. REF 909166

#### **LEEP Campion Forceps (Length: 22cm)**

Designed as an angled forceps for better visualization of tissue being removed from operative site.

**LEEP Campion Forceps** 



### LEEP Ring Forceps (Length: 22cm)

Larger forceps designed to remove tissue sample excised during the LEEP procedure.

**LEEP Ring Forceps** REF 909163



#### **LEEP Single Tooth Tenaculum (Length: 24cm)**

Popular instrument offering optimal stabilization of the surgical site.

REF 909167 **LEEP Single Tooth Tenaculum** 



#### LEEP Tissue Forceps (Length: 21cm)

Simple forceps perfect for grasping and removing tissue. Coated surface offers safety and convenience.

REF 909165 **LEEP Tissue Forceps** 

### Coated Specula

#### **Ultimate Reusable Specula**

Try our new lightweight, smooth reusable speculum made from specialized polymer for ultimate patient comfort. Fully autoclavable and easy to care for, this speculum is non-conductive for use during electrosurgery. Accidental scratching of the solid polymer cannot result in a patient burn.

REF 909100 Ultimate Reusable Speculum

### Lateral Vaginal Wall Retractor

Designed to fit into a standard speculum, this retractor holds the vaginal walls to permit exposure of the cervix.

REF 909069 Lateral Vaginal Wall Retractor

#### **Leep Endocervical Speculum**

This endocervical speculum provides access to the cervical canal or the os.

REF 909168	LEEP Endocervical Speculum – Regular (Tip Size: 6mm
REF 909169	LEEP Endocervical Speculum - Medium (Tip Size: 5mm

#### **Graves Specula**

Standard Graves speculum features a guide for disposable smoke tubes for easy cleaning of the speculum. Non-conductive coating for added safety. Autoclavable

Autociavable.	
REF 903017	LLETZ Graves Speculum – Medium w/DSE Guide
REE 903018	LLETZ Graves Speculum - Large w/DSE Guide

#### **Pederson Specula**

Specially designed for electrosurgical procedures. The blades are narrow and thus more comfortable for those with a narrow vaginal canal. DSE tubing guide included.

REF 903019	LLETZ Pederson Vaginal Speculum – Small w/DSE Guide
REF 903020	LLETZ Pederson Vaginal Speculum – Medium w/DSE Guide
REF 903021	LLETZ Pederson Vaginal Speculum – Large w/DSE Guide

#### **View-More Specula**

Allows easier access and enhances the physician's view. This speculum has a wide opening to accommodate the lateral vaginal wall retractor. Autoclavable. REF 903022 LLETZ View-More Speculum - Medium w/DSE Guide REF 903023 LLETZ View-More Speculum - Large w/DSE Guide

#### View-Maxi Specula

This speculum has an extra-wide opening with a rectangular yoke for easier access of instruments and for better viewing by the physician.

REF 903024	LLETZ View-Maxi Pederson – Medium w/DSE Guide
REF 903025	LLETZ View-Maxi Pederson – Large w/DSE Guide
REF 903030	LLETZ View-Maxi Graves - Medium w/DSE Guide


#### **Omni 4-Blade Specula**

Combines speculum with lateral wall retractor Ideal for patients with collapsed vaginal wall. Especially designed for large and multiparous patients.

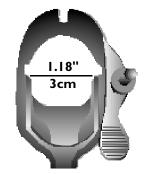
REF 903026	LLETZ Omni Speculum – Medium 4-Blade w/DSE Guide
REF 903027	LLETZ Omni Speculum – Large 4-Blade w/DSE Guide



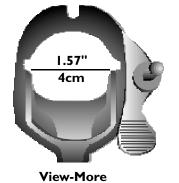
### Specula Dimensions

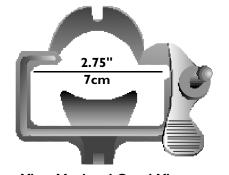


### **Yoke Dimensions**



**Graves and Pederson** 





View-Maxi and Omni-View

### Uncoated Specula

Designed to fit into a standard speculum, this lateral wall retractor offers an enhanced view of the cervix.

REF 907043

Lateral Retractor View-More Opening, Uncoated

Standard ratchet handle. Choose from standard or narrow tip to suit your patient needs.

1	
REF 907010	Kogan Endocervical Speculum
REF 907015	Kogan Endocervical Speculum, Narrow

Traditional design with slightly wider blades.

Graves Vaginal Speculum, Small	REF 903001
Graves Vaginal Speculum, Medium	REF 903002
Graves Vaginal Speculum, Large	REF 903003
Graves Vaginal Speculum, Ex-Large	RFF 903004

Unique speculum featuring short blades with the same width of a medium

Graves.	
REF 903005	Moore Graves Speculum
This was blade d	

	Thinner blade d
Pederson Vaginal Speculum, Ex-Small	REF 903006
Pederson Vaginal Speculum, Ex-Narrow	REF 903007
Pederson Vaginal Speculum, Small	REF 903008
Pederson Vaginal Speculum, Medium	REF 903009
Pederson Vaginal Speculum, Large	REF 903010
Pederson Vaginal Speculum, Ex-Large	REF 903011

Open-sided speculum with one-sided hinge offers easier access of instrumentation.

Weisman Graves Speculum, Right Mediun	REF 903012
Weisman Graves Speculum, Left Mediun	REF 903013

Provides more viewing room at the yoke and allows for easier instrumentation.

REF 903014	View-More Vaginal Speculum, Mediun
REF 903015	View-More Vaginal Speculum, Larg

Extra wide rectangular yoke for enhanced viewing and easier access.

REF 903016

View-Maxi Graves Speculum, Medium

Offers narrower blades combined with lateral blades that lock in place for better visualization.

Omni Speculum Medium 4 Blade

Omni Speculum, Medium 4 Biade	REF 903028
Omni Speculum, Large 4 Blade	REF 903029



### Biopsy Punches

High quality German stainless steel from a name you know and trust

Standard Tischler design for minimal discomfort and trauma. Spring handle design handcrafted with precision in German stainless steel.

REF 907008	Tischler Cervical Biopsy Punch Forceps (7mm x 3mm) (20cm)
REF 907054	Tischler Punch (7mm x 3mm) (25cm)



REF 907008

Popular small tip rectangular biopsy forceps offers smaller samples with minimal discomfort.

REF 907014	Baby Tischler Biopsy Forceps (4.2mm x 2.3mm) (20cm)
RFF 907058	Mini Tischler (4.2mm x 2.3mm) (25cm)



REF 909014

Teeth are incorporated in a unique styled sharp jaw.

REF 907031 Burke style (5.5mm x 3.25mm) (20cm)



REF 907031

Two bottom teeth and one on the top maximizes the ability to grasp the cervix. Larger than Burke style punch.

REF 907032 Baggish (6.5mm x 4mm) (20cm)



REF 907032

20cm working length Standard 25cm working length

### Additional designs:

Large rectangular bite with teeth for maximum sample.

REF 907028	Tischler-Kevorkian (9.3mm x 3mm) (20cm)
REF 907056	Tischler-Kevorkian Punch (25cm)

Narrow jaw with teeth on the bottom jaw improves grasping ability and prevents slippage.

REF 907029	Kevorkian-Pacific style (8mm x 3mm) (20cm)
REF 907057	Kevorkian-Pacific style Punch (25cm)

Large bite assures adequate sample for histological examination.

n)

Small bite size facilitates sampling of cervical os. Ideal for stenotic cervix.

Serrated tooth on bottom jaw coupled with unique bite shape offers precision and control.

REF 907034	Wittner Straight Standard (7.4mm x 3.9mm) (20cm)

Large bite size and angled jaw improve access to difficult to reach areas of the cervix and provide adequate tissue sample.

REF 907035	Wittner Angled Standard (4.4mm x 3.9mm) (20cm)

Single anchoring tooth and V-shaped jaw facilitates sampling for analysis.

ı	REF 90/036	(7mm x 3mm) (20cm)

Oval cutting jaw provides large tissue sample for analysis.

907037	Eppendorfer Standard
	(7.4mm x 3.9mm) (20cm)



360° rotating shaft permits taking biopsies at any angle without obstructing the biopsy site

Minimal trauma and maximum sample retention is provided by this most popular bite design.

REF 907004

Tischler Rotating Biopsy Forceps (7mm x 3mm) (20cm)



Angled tip facilitates sampling by permitting easier access to difficult areas. Enhances grasping ability.

REF 907019

Angled Tischler Rotating Biopsy Forceps (7mm x 3mm) (20cm)



Baby Tischler tip is small enough to permit sampling at the endocervical canal while providing excellent control.

REF 907059

Rotating Baby Tischler Punch (4.2mm x 2.3mm) (25cm)



An ample, well oriented sample is provided by the large rectangular bite.

REF 907060

Rotating Kevorkian Punch (8mm x 3mm) (25cm)



Reduced tissue trauma. Smaller size enables sampling of the cervical os in some patients.

REF 907038

Mini-Townsend style Tip (4.2mm x 2.3mm) (20cm)





Standard 20cm working length 25cm working length



Facilitates sampling of the cervical os and the outer periphery of the ectocervix

REF 907039

Mini-Down Tip (4.2mm x 2.3mm) (20cm)



Offers improved grasping ability. Prevents slippage of the cervix.

REF 907040

Kevorkian Tip (8mm x 3mm) (20cm)



Moderate bite for reduced trauma.

REF 907041

Oval Tip (5mm x 3mm) (20cm)



Smaller size enables sampling of the cervical os in some patients. Permits access to difficult areas.

Mini Up Tip (4.2mm x 2.3mm) (20cm)

BIOPSY INSTRUMENTS • rota

### Curettes

Craftsmanship and dependability – for the physician who demands the finest surgical and biopsy instruments, the smart choice is Wallach

Round graduated tip offers ease of entry into a stenotic os or a nulliparous patient. Malleable shaft facilitates sampling.

REF 907021

Townsend-style Curette



#### **Novak Curettes**

Most popular curette samples endometrium. Suction attachment offers improved sampling.

REF 907022-I	lmm
REF 907022-2	2mm
REF 907022-3	3mm
REF 907022-4	4mm



For even sampling, this rounded, tapered tip allows easy entry with less tissue





REF 907023	London-style Curette
REF 907027	Curette w/Basket Round Tip

### Kevorkian-Young

Sharp stainless steel blade available with and without basket.







REF 90/005	Kevorkian-Young Tissue Curette with Basket (12mm x 1.9mm)
REF 907006	Kevorkian-Young Tissue Curette without Basket (12mm x 1.9mm)

### Hooks

Stabilizes the cervix during sampling.

REF 907024



Small hook used to stabilize cervix.

REF 907025 Iris Hook, Uncoated



Offers superior view of cervix due to improved angle.

REF 907026



Versatile in use and larger than the Iris Hook.

REF 907007 Gyn Hook, Uncoated



Angle Hook

25

### Cervical Dilators and Sounds

Dilators to fit your every patient need because your patients don't come in one size

Centimeter markings for precise sounding.

REF 907048

Sims Sound Grad 12"

Designed for smaller patients or those with a stenotic cervical os. Set includes 6 dilators from 1mm to 6mm in size.

REF 907049 Small Dilators – Set of 6



Designed for nulliparous patients or the stenotic cervical os. A universal handle and 5 tips ranging in size from 1 mm to 3 mm are included.

REF 907050

Mini-Dilator Set I – 3mm



Double ended, hollow dilators. German stainless steel.
Set of 8 includes: 3/4mm, 5/6mm, 7/8mm, 9/10mm, 13/14mm, 15/16mm, 17/18mm

REF 907051

Hegar Dilator Set of 8 (3/4 - 17/18)



Stainless steel, double-ended dilators range in size from 4.5mm to 10mm.

Complete with full millimeter and half millimeter size.

REF 907052

Hank Dilator - Set of 6



### Assisted Reproduction

#### **The Inseminator**<sup>™</sup> – Intrauterine Insemination Device

This versatile intrauterine insemination device bypasses the cervix and allows a greater number of sperm to reach the uterine cavity and subsequently the fallopian tubes. The 3.5 French polypropylene catheter, enlarged in the proximal area to accommodate the syringe tip, comes in 4.5" or 5.5" length. The 4.5" may be purchased without syringe. The secure fit prevents leakage.



REF 920012	The Inseminator 5.5" (50 per box, sterile)
REF 920012-1	The Inseminator 4.5" (50 per box, sterile)
REE 920012-2	The Inseminator 4.5" w/o syringe (50 per hoy sterile)

**Cervical Mucous Syringe** – For collection of cervical mucosal lining, post coital testing, external os or vaginal pool sampling.

- Flexible suction
- Plunger length 9"
- 2.6mm OD

REF 920004-1

Cervical Mucous Syringe (box of 50, non-sterile)

### Single Use Products to Meet Your Needs



#### **Disposable Os Finders** – 3 convenient sizes in a sterile pouch

- Os Finder (single notch) locates and opens external os
- Canal Finder (two notches) dilates the cervical canal
- Fundus Finder (three notches) sounds fundus and determines uterine depth

REF 920019

Os Finder Set of 3 (10 sets per box, sterile)

#### Flexisound<sup>™</sup> Intrauterine Sound

- Sterile, single-use only
- Gentle but firm, plastic malleable sound
- Graduated in centimeters
- Economical

REF 920008

Flexisound (25 per box, sterile)

### **Disposable Vaginal Speculum** – Designed for routine gyn exams

- Non-sterile, single-use only
- One hand operation

360° view

- Smooth, comfortable, clear plastic
- Angular and vertical adjustments

REF 920018	Disposable Vaginal Speculum, small (2 boxes of 100, non-sterile)
REF 920010	Disposable Vaginal Speculum, medium (2 boxes of 100, non-sterile)
REF 920020	Disposable Vaginal Speculum, large (2 boxes of 100, non-sterile)



### Papette® Cervical Cell Collector

Wallach's Papette Cervical Cell Collector — ideal for conventional or fluid-based pap smear technology

In one simple step, Papette can gather the full spectrum of cervical cells including the transformation zone in a single rotating motion, eliminating the two-step brush and spatula combination. For the newer fluid-based technology, Papette can provide a highly efficient sampling of cells that will help this methodology deliver pap test readings of unparalleled accuracy. Papette is the logical choice in cervical cell collection

- Higher overall cell yield improves Pap test accuracy
- Full spectrum sample includes the transformation zone
- Reduces false negatives and retesting
- Faster conclusive results improves prognosis
- Less bleeding for patient

devices.

- Simplified, one-step procedure for physician (simultaneous harvesting of ectocervical and endocervical cells)
- Unique, softer LDPE bristles with slip agent
- Extremely cost-efficient
- Gentle, rounded bristles of varying lengths



REF 908001	Papette (bag of 100)
REF 908003	Papette (10 packages per box; 1000 pieces)
REF 908004	Papette (40 packages per box; 4000 pieces)

To order, call • 1-800-243-2463 • www.wallachsurgical.com



Ask about

our sterile

pouched

Papette!

better results – little or no bleeding

### Endocell™ Disposable Endometrial Cell Sampler

Endometrial sampling with simplicity, safety and economy

The Wallach Endocell offers simplicity, safety and economy to the screening process for endometrial carcinoma and precancerous conditions. Using manual suction, it extracts a histological sample from the uterine mucosal lining in seconds. It is also an excellent monitor for the effects of hormonal therapy and a valuable diagnostic tool for fertility problems and uterine pathogens. It can be utilized for endometrial biopsy, suction type and menstrual extraction.



- Moldability permits easy insertion into a markedly anteverted or retroverted uterus
- Simple, non-traumatic procedure
- Less discomfort, bleeding, tissue abrasion than D & C method
- Excellent suction provided by elastomeric seal piston plunger
- No cervical dilation necessary in most cases
- Numbered sounding marks for safety, precision
- Each sampler is sterilized and individually packaged for convenience
- 3.1 mm outside diameter
- Satisfaction guaranteed; return unused Endocell in original box for full refund



REF 908014	Endocell (Box of 35, sterile)
REF 908015	Endocell (6 boxes of 35 or 210 pieces, sterile)
REF 908016	Endocell (15 boxes of 35 or 525 pieces, sterile)
REF 908018	Endometrial Biopsy (Endocell) Videotape

Wallach's Endocell is the endometrial cell sampler of choice in my office. Excellent patient acceptance assures a rapid, simple technique. I find its moldability facilitates easy entry into the cervix. The product is consistently reliable.







### Sunlight Omnisense<sup>™</sup> 7000S Sonometer

Diagnosing and monitoring osteoporosis in your office

Omnisense 7000S answers the need for accurate and comprehensive bone assessment with patient-friendly osteoporosis diagnosis and monitoring right in your office. Omnisense is the only bone sonometer which can measure at multiple skeletal sites. Affordable and easy to use without compromising on accuracy and precision, Omnisense is the favored choice of thousands of practitioners worldwide. The Omnipath axial transmission technology measures the velocity of ultrasound waves propagated along the bone's maximal strength axis. This measurement eliminates soft tissue effects, enabling a more accurate diagnosis.

#### **Bone Assessment Designed for Your Office**

- Affordable and reimbursable
- Easy to use
- Patient-friendly
- Non-invasive ultrasound technology; radiation-free
- Testing at multiple skeletal sites
- Unique patented technology
- Built-in patient data management
- Full color report in easy to understand format
- Male and female reference database
- Printer included

			new with the	
REF 9024	100 Sunlight	t Omnisense™ 7000S		
REF 9024	103 <b>CM Pro</b>	be (Radius)		
REF 9024	104 CS Prob	oe (Phalanx)		
REF 9024	105 CR Prol	be (Metatarsal)	Dr. Bernswo John Hearth Click Pricesan St. Co. Acceptable Advances Pricesan St. Co. Acceptable Pricesan St. Co. A	
			Bed Inc.	
			© Sunlight Medical Inc.  The proposation regions of Report  123/2-124 Ferrise	
			Measurement Report  South Proposition Proposition  South Proposition  South Proposition  South Proposition  Proposition  South Proposition  Proposition  South Proposition  Proposition  South Proposition	
700		# 1000 to	Measurement Report	
700		/ \$4500mg/	Meus John General Principal Principal Frei Name Smith April Reference Principal Princi	
		40.7	180 23 ANDIUS	
		THE N	Mean of the state	
		100 St. 1	30 P 2107 2	
-21		10.00	588 (0)	
Will b		15 March 11	ALIMANIAN OO	
		4	905 cont	
1		7 200	2 Septe - Advantage hands 30 30 10 10 10 10 10 10	
200		The same of the sa	1 2.5 2.5 2.5 2.5 2.5 2.5 2.5 2.5 2.5 2.5	
		*	Start Samuelon II	
		100	when the reason to the second	
		11.00	Bone strength is within the normal range.  Bone strength is one, Medical attention is recommended.  Bone strength is one, Medical attention. He discontinued in the second of the second	
			Bone strength is low.	
			D Box	
			Sometime South Andreas Inc. Southing A Manager Inc. So	
			TO FAST TO FAST AND F	
	************		12000	
8	10000	100000	75 Prof. Pro	
1 1	100	1 2/	Annual February	
10 2	7	Alberta Arra	Full Color Report	
. P	1	- 1 Table 1 Table 1		
	and the	100		
		The state of the s		

463 • www.wallachsurgical.com

### Sunlight Omnisense<sup>™</sup> 8000S Mobile Sonometer

Great for multiple locations!

Osteoporosis management, anytime, anywhere

Mobile bone assessment at multiple skeletal sites is the ideal approach for osteoporosis management. With precise and clinically proven assessment of fracture risk in a mobile format, Omnisense 8000S fits the bill. Omnisense 8000S can be comfortably carried and set up in a new location in under two minutes, making it an excellent choice for users with need for maximum transportability.

### Performance. Portability. Perfection.

- Measurement at multiple skeletal sites
- Precise and accurate
- Non-invasive and radiation-free
- Compact and portable
- Designed for fast setup
- Cost-effective and reimbursable
- Printer included



Burlings (concerned "Research - Adults  [Date   Date   Date   Date      Date   Date   Date      Date   Date   Date      Date	A AGENT DE PART TOP	
Surlight	95/80 224349	
		>

REF 902402	Sunlight Omnisense <sup>™</sup> 8000S
REF 902403	CM Probe (Radius)
REF 902404	CS Probe (Phalanx)
REF 902405	CR Probe (Metatarsal)

The Sonicaid Team series is designed for simplicity in fetal monitoring. The units are small, easy to use and lightweight and can be transported effortlessly within hospitals, to clinics, doctor's offices or even the home. The Team range offers new PC interface for trace storage and analysis. Featuring a six-hour trace memory with fast print, the unit has a large graphic display providing clear monitoring at a glance. Color-coded transducers make setup easy. Remote monitoring is possible. Paper is easy to load.

### Exclusive: now with Care Option – Fetal trace analysis included

- Compact and lightweight
- Twin fetal heart rate scales; avoid difficulty of interpreting offset or overlapping traces
- Easy to use menu system allows fast access to important functions
- Modem and network connections for remote and integrated obstetric management
- Graphical display showing on-screen FHR and Toco traces continuously updated



REF 902001	Team – Antepartum Singleton Monitoring
REF 902002	Team Duo - Antepartum Monitoring for Twins
REF 902009	Team IP - Basic Intrapartum Monitoring



## Digital Fetal Monitoring

# Electronic NST viewing and archiving for use in conjunction with Sonicaid Fetal Monitors

- Find every trace with the click of the mouse
- Transfer files to your EMR systems through PDF
- Simple and easy to use
- Call for a free demonstration 1-800-243-2463 ext.153 www.wallachsurgical.com

#### REF 902016 Obstetrics Archive Software

Obstretrics Archive is an MS Windows™ based software package designed to operate on Windows 2000™ or Windows XP™ operating systems

For use exclusively with Sonicaid Team<sup>™</sup> Fetal Monitors

Comfort Grip

### SonicaidOne<sup>™</sup> Fetal Heart Doppler

Advanced technology increases performance and reliability

Detect fetal heart rate quickly and easily from early gestation through labor and delivery with Wallach's SonicaidOne Fetal Doppler. The unit is so small and lightweight that it's easy to transport and store. It's simple to use and it's comfortable to hold. One model meets every requirement. Higher sensitivity with wider beam coverage enables location of heart signals quickly from early gestation to full term. Fetal heart sounds are heard in excellent clarity and the large, reflective display can be easily read. The recessed buttons and "memory" volume control add to the unique styling and work-friendly ergonomics to create the ultimate in ease of use. Over 1000 oneminute examinations per 2 "AA" batteries means there is no fetal heart detector with better economy.

- Unique design
- Easy to use
- Waterproof probe as standard
- Fetal heart rate display
- Lower running costs

REF 902000 SonicaidOne Fetal Doppler



### UltraFreeze<sup>™</sup> Liquid Nitrogen Cryosurgical System

### New Smooth Flow Spray Technology

The compact, lightweight UltraFreeze is the new, easy-to-use, portable cryosurgical system ideal for most office skin procedures. The newly designed ergonomic handle offers comfort and control. Completely self-contained, the system delivers controlled spray. UltraFreeze is supplied with an assortment of easily attached luer lock closed tip or open apertures.

- Available in two sizes (.3 and .5 liter)
- Ergonomically designed comfort handle
- Smooth flow spray technology
- Enhanced performance
- Spray apertures offer precision accuracy of liquid nitrogen spray for better control
- Uniform pattern on skin
- Three year warranty

### AccuShield

Plastic reusable plate with 6 conical openings. Helps to direct liquid nitrogen spray in a concentrated area.



REF 900076	<b>UltraFreeze</b> (.5 liter) with 5 spray apertures
REF 900077	<b>UltraFreeze</b> (.3 liter) with 5 spray apertures
REF 900108	AccuShield (set of 6 varied cones)

REF 900112 UltraFreeze Stand

Assortment of spray apertures included (Flat, closed tips available)





34

PRODUCT INDEX

### **Warranty Information**

Instrument	Duration
LL100 Freezer	5 Years* (see belo
Cryosurgical Consoles & Probes	l Year
UltraFreeze	3 Years
Colposcopes and Microscopes	3 Years
Colposcope Smart Package/Trulight	7 Years
Digital Imaging Systems	l Year
Video Accessories	l Year
Electrosurgical Generator and Integration Unit	I Year
Smoke Evacuators	l Year
Biopsy Instruments	l Year
Sonicaid Fetal Doppler	l Year
Sonicaid Fetal Monitors	l Year
Sunlight Bone Densitometers	l Year
Hand-held Instruments	l Year

Wallach products are warranted by Wallach Surgical Devices to be free from defects in material and workmanship for the period indicated above. During this period, Wallach Surgical Devices or its authorized service station will, at its option and without charge, either repair or replace any part or assembly of parts found to be defective in material and workmanship. Repairs are to be accomplished by a Certified Wallach Surgical Devices Repair Technician. In the event that the unit is tampered with by unauthorized personnel prior to the end of the warranty, the warranty is considered NULL and VOID.

#### Wallach Surgical Devices is not responsible for any injury resulting from repairs made by other individuals or organizations not certified by Wallach Surgical Devices.

This warranty does not apply to the following: I. Product which has been subject to misuse,

abuse, negligence or accident.

- 2. Defects or damage directly or indirectly caused by installation or service of the product by unauthorized personnel and/or the use of unauthorized replacement parts.
- . Lamps, bulbs, fiber optic cables and batteries. 1. Improper use of cleaning methods or chemicals which damages equipment.
- . Peripheral equipment that is covered by the manufacturer's warranty.
- The LL100 carries a 5 year warranty as follows: one year unconditional plus four year warranty against defects and workmanship, excluding items in need of repair or replacement due to normal wear and use, and limited per above. In case of freezer malfunction, immediately turn gas cylinder master valve completely "OFF" and detach instrument from gas cylinder.

All Wallach products are Latex Free with the exception of the Lidocaine anesthetic which may contain Latex or natural rubber proteins in the cartridge stoppers.

#### **Return Goods Policy**

- Product may be returned to Wallach under the following circumstances:
- a. If incorrect items were shipped
- b. If defective items were shipped (out of box failure)
- 2. To return product, contact a customer service representative to obtain an RGA (Return Goods Authorization) number. Be prepared to give the following information:
- a. The date the item was ordered
- b. The Wallach invoice number and billing name and address
- c. Reason for the return
- d. Quantity, part number, description, and serial number of the merchandise to be returned
- . Goods must be returned unused. Any charges for damage or missing items will be added to the restocking fee.
- l. Only prepaid shipments will be accepted from the customer. Return collect merchandise will be refused.
- . Product should be securely packaged in the original carton. Equipment must be sanitized before it is returned. Items that are not sanitized will be returned to the customer freight collect. All shipments must be made via pre-paid parcel post or U.S. Mail.
- C.O.D. packages will not be accepted.
- . Sterile and disposable products, as well as light bulbs are not returnable.
- 7. The following restocking charges will apply to product ordered in error:

5% I – 30 days 10% 31-60 days

15% 61 – 90 days

Goods must be returned unused in original condition. Returns will not be accepted after 90 days.

3. Tips may be returned or exchanged within 30 days. Tips that are damaged or scratched are not returnable. Care should be taken in packaging tips individually.

#### ALL PRICES IN THIS CATALOG ARE SUBJECT TO CHANGE WITHOUT NOTICE.

#### **Repair Policy**

- Repairs are to be accomplished by a certified Wallach Surgical Devices Repair Technician.
- 2. Wallach does not perform partial instrument repairs due to patient and Physician safety factors.
- 3. To return product for repair, call the repair
- Be prepared to provide the following information:
- a. Product description
- b. Serial number
- c. Statement of the problem
- 4. Repairs should be handled through the dealer whenever possible.
- 5. The repair technician will provide an estimate for customer approval before any repairs occur.
- 6. If the customer does not choose to repair the item after receiving the estimate, a \$45.00 evaluation charge will be assessed.
- 7. Equipment must be sanitized before it is returned for repair. Items that are not sanitized will be returned to the customer freight collect.
- 8. To return instrument for service carefully package the instrument in a container of adequate size and strength. Clearly mark the outside of the box "Attn. Repair Department." Return Postage PAID via United Parcel Service or U.S. Postal Service together with a note describing the problem. DO NOT RETURN GAS CYLINDERS. C.O.D. packages will not be accepted.

### Repairs may be sent to:

Wallach Surgical Devices 95 Corporate Drive Trumbull, CT 06611

Angle Hook	23		6, 7	Ferric Subsulfate Solution	13
Assisted Reproduction The Inseminator	25	Digital Imaging		Fetal Monitors	วา
	25 25	(see Digital Colposcope) <b>Dilators</b>		SonicaidOne Fetal Doppler Sonicaid Team Fetal Monitors	32 30
Cervical Mucous Syringe	23	Hank Cervical Dilator Set	24	Sonicaid FM800 series	30
<b>Astringent</b> Ferric Subsulfate Solution	13		24	Obstetrics Archive	31
		Hegar Dilator Set	2 <del>4</del> 24		31
Ball Electrode	11	Mini Cervical Dilator Set		Graves Specula (see Specula)	
Biopsy Punches	10	Small Cervical Dilator Set	24	Hooks	22
Apex Standard Style	19	Disposable Products   1-13, 25		Angle Hooks	23
Baby Tischler	18	Disposable Specula	25	Iris Hook	23
Baggish	18	<b>Electrodes</b> (see Electrosurgery)		Corkscrew Hook	23
Burke	18	Electrosurgery		Liquid Nitrogen Sprayer	
Coppleson	19	Quantum 2000 System	10	UltraFreeze	33
Eppendorfer	19	Accessories		Loop Electrodes	
Kevorkian	19	Cable for grounding pads	12	(see Electrosurgery)	
Kevorkian-Pacific Style	19	Cartridge Syringe	13	Monsel's Solution (see Ferric	
Sullivan	19	Electrodes – loop, ball, needle,	11	Subsulfate astringent)	13
Tischler	18	square		Needles	13
Tischler-Kevorkian	19	EndoBlock Kit	12	Cartridge Syringe	13
Wittner, Angled/Straight	19	EndoBlock Needles	13	Luer Lok Needles	13
Biopsy Punches, Rotating		Ferric Subsulfate Solution	13	Threaded Hub Needles	13
Angled Tischler	20	Grounding Pad, (split)	12	Os Finder	25
Kevorkian Tip	21	single use with connect		Pap Smear Brush	26
Mini Down Tip	21	Grounding Pad (split)	12	Retractors	
Mini-Townsend Tip	20	single use with reusable cabl	е	Lateral Vaginal Retractor, coated	1 15
Mini Up Tip	21	Handpiece, Single Use	12	Lateral Vaginal Retractor,	17
Oval Tip	21	Lletz Procedure Tray	13	uncoated	
Rotating Baby Tischler	20	Loop Electrodes	11	Smoke Evacuator	
Rotating Kevorkian	20	Smoke Evacuator Filter	13	Biovac	10
Tischler Rotating	20	Smoke Evacuator Tubing	13	Smoke Evacuator	13
Bone Densitometry		Specula – coated (see Specula)		Tubing/Filter	
Sunlight Omnisense 7000S	28	Electrosurgical Instruments		Specula, coated	
Sunlight Omnisense 8000S	29	Forceps		Graves	15
Cervical Cell Collector	2,	Campion Forceps	14	Omni Speculum 4-blade	15
Papette	26	Ring Forceps	14	Pederson	15
Colposcopy	20	Single Tooth Tenaculum	14	Ultimate Reusable	15
ColpoStar IH	5	Tissue Forceps	14	View-Maxi	15
Digital Camera	5	Hooks		View-More	15
PentaScope	4	Coated Gyn Hook	14	Specula Dimensions	16
PentaStar	5	Iris Hook	14	Specula, plastic	10
TriScope	4	Two-Prong Hook	14	Disposable Specula	25
TriStar	5	Three-Prong Hook	14	Specula, uncoated	23
Video Camera		Leep Hook, Straight, Right, Left		Graves	17
Video Carriera Video Colposcope	6	Endocervical Block Kit	12		17
	2	Endocervical Block Needle	13	Kogan Endocervical Omni Speculum 4 Blade	
ZoomScope with Trulight				l '	17
ZoomStar with Trulight	3	Endocervical Curettes	22	Pederson View-Maxi	17
Cryosurgery	0	(stainless)	22		17
Cart	8	Kevorkian-Young Curette	22	View-More	17
Cryosurgical Tips	9	London style Curette	22	Weisman	17
LL100 Cryosurgical System	8	Townsend style Curette	22	Teaching Tube	5
Tank	8	Endocervical Sampling		Tubing	13
UltraFreeze	33	(see Endocervical Currette)	. –		ł, 25
Liquid Nitrogen Sprayer		Endocervical Specula	17	Video Colposcope	6
WA I 000B Console System	8	Endometrial Sampling			
	22, 23	Endocell	27		
Customer Service		Endometrial Curettes			
Return Goods Policy	34	Novak Curette	22		
Warranty Information	34	Endocell	27		
Repair Policy	34				

### Worksheet

### Notes

REF	Qty.	Descripti	ion		Price Each	Total
			PAYMENT INF	ORMATION		
Name						
Company						
Address						
City		State		Zip		
Phone		e-mail				
Credit Cards:				_		
		#		Exp		
	MasterCard			Ехр		
	Cord	#		Exp		
			SHIPPING INFORM	ATION (if different)		
Name						
Company						
Address						
City		State		Zip		

Wallach Surgical Devices • Trumbull, CT 06611 • 800-243-2463 • Fax 203-799-2002



